

## **SONOREX**

High-power ultrasonic baths in the medical field

Disinfection and cleaning of instruments in 5 minutes



## **SONOMIC**

Disinfection and cleaning of rinseable MIS instruments



# Frequently asked questions

#### Which instruments can be treated with ultrasound?

General Purpose Instruments operating scissors, needle holders, tweezers, forceps, trocars, scalpels	Micro-Surgical Instruments in neurosurgery and ophthalmology	MIS Instruments detachable instruments, micro clamps etc		
Endoscopic Accessories biopsy forceps, nooses, valves	ECG and EEG-Electrodes	Small Parts		

#### Advantages of ultrasonic cleaning

- Fast instrument circulation
- Disinfection time is reduced to 5 minutes
- Gentle intensive cleaning
- Instruments are getting in touch with the disinfection solution only for a short time - no risk of corrosion
- Economical use of resources as water, chemicals and electricity
- Rapid cleaning of places difficult to reach such as cavities, holes etc. without provoking mechanical damage

#### How to select the proper ultrasonic bath

- Size and number of objects to be cleaned determine the size of the ultrasonic bath.
- When selecting the unit the dimensions of the accessories, e.g. baskets have to be considered.
- To avoid overcharging, it is recommended to choose the next larger unit.
- This also allows supplementary applications at a later

#### When is a heater recommended

#### Ultrasonic baths without heater:

- For disinfection and simultaneous cleaning after dry deposit.
- Disinfecting solutions may not be warmed up as the protein starts to coagulate at a temperature of 40 °C (104 °F). Application on the patient

#### What kind of accessories should be used

- Parts to be cleaned must not be placed on the tank bottom.
- Instruments are not to be stapled and baskets are not to be overloaded.
- Instruments like forceps and scissors must be opened completely or detached, if necessary.
- Instruments must be covered completely with cleaning liquid.
- Air has to escape from hollows and hoses.

#### **Recommended agents**

- The disinfecting and cleaning agents STAMMOPUR have been especially developed for the application in ultrasonic baths.
- Microbiological expertises are available for the time reduction of the disinfection process.
- Flammable liquids like alcohol or aggressive cleaning liquids like acids and saline solutions may not be used.
- Water without any appropriate additives does neither disinfect nor clean.

## Ultrasonic baths with heater:

For cleaning after wet deposit or for basic cleaning. Residues are removed faster. Dry deposit Storage / Keeping ready Packing / Sterilisation Disinfection and intensive cleaning in Check for function an ultrasonic bath in 5 minutes with and for cleanliness STAMMOPUR DR 8 (2 %)

Rinsing / Drying

# **Ultrasound applications**



Disinfection and cleaning of medical instruments in SONOREX DIGITEC DT 514

# Treatment of medical instruments in an ultrasonic bath

Fast instrument circulation and gentle intensive cleaning through simultaneous disinfection and cleaning in 5 minutes.

No damage of the instruments by manual brush cleaning.



Disinfection and cleaning of micro-surgical instruments fixed on silicone knob mat SM 14 in the insert basket K 14



Disinfection and cleaning of endoscopic accessories in the insert basket K 14 with fixing clamps FE 12

#### Fast results with ultrasound

The contamination is detached from the instruments after a few seconds.



0 seconds



3 seconds



6 seconds



9 seconds

#### Illustrations:

Hemostat with blood residues Sonication in an Ultrasonic bath SONOREX SUPER RK 1028 with STAMMOPUR DR 8.

#### **Contents**

Frequently asked questions	page 2
Ultrasound applications	page 3
Criteria of SONOREX ultrasonic baths	page 4 – 5
SONOREX ultrasonic baths	page 6
Selection criteria of SONOREX ZE built-in units	page 7
SONOREX built-in units with ultrasound from the bottom	page 8
SONOREX built-in units with ultrasound from the bottom	
and side	page 9
SONOREX standard accessories	page 10 – 11
SONOREX special accessories	page 12
SONOMIC advantages	page 13
SONOMIC – good to know	page 14 – 15
SONOMIC compact and built-in untis	page 16
SONOMIC accessories / consumables	page 17
STAMMOPUR disinfection and cleaning	page 18 – 19
Company presentation	page 20

For many years BANDELIN electronic has been present at the major national and international medical exhibitions.

The MEDICA and Arab Health are mentioned here as the most famous events.



We would be glad to see you on our booth and give you all required information about ultrasonic cleaners and applications.

# Criteria of SONOREX Ultrasonic baths

# Digital high-power ultrasonic baths with fast degassing



# Analogous high-power ultrasonic baths easy to operate







SONOREX DIGITEC DT-range		SONOREX SUPER RK-range
0.9-90.0	Tank volume (litres)	0.9-58.0
pushbuttons	Operating elements	turning knobs
1–30, continuous operation ∞	Time setting (min)	1–15, continuous operation ∞
after 12 hours	Safety shut-down	no
optional, version "H"	Heating	optional, version "H"
20-80 °C	Heating, thermostatically adjustable	30-80 °C RK 31 H: 65 °C fixed
yes	Excess temperature signal	no
yes, optionally activatable	Protection against delay in boiling	no
±3,5 K	Setting accuracy of bath temperature	±5 K
1.4301	tank, made of stainless steel	1.4301
yes	Filling mark for safe dosage	yes
yes, ab DT 106	One-piece outlet	yes, ab RK 106
protected against spray	Liquid protection	drip-proof
IP 33	Degree of protection	IP 32
35	Ultrasonic frequency (kHz)	35
yes	SWEEP	yes
yes	PZT-transducers	yes
yes	Degas	no
yes	Mains supply 230 V~, 50/60 Hz or	yes
yes	Mains supply 115 V~, 50/60 Hz	yes
1 program	Data memory	no
yes	CE marked according to MDD	yes
2	Warranty period (years)	2

# Criteria of SONOREX Ultrasonic baths

#### Ultrasonic baths SONOREX DIGITEC

#### **Temperature Display**

Excess temperature signal

#### Hygienic

The flat front allows optimal disinfection and cleaning of the surface - no space for hidden germ accumulation

### Filling mark For safe dosage

Save last regulation of time

Arbitrary time regulation for the degas function

ON / OFF ultrasound

# **Fixed programming**

DT 514 H

**Button time setting** 

### ON / OFF function

**Button temperature** 

### Easy device selection:

#### Small units for ECG-/EEG-electrodes and small parts

BANDELIN

SONOREX DIGITEC DT 31/H SONOREX SUPER RK 31/H

#### Round units for flexible endoscope accessories

SONOREX DIGITEC DT 106 SONOREX SUPER RK 106

#### Standard units for small instruments

SONOREX DIGITEC DT 100/H SONOREX SUPER RK 100/H

#### Compact units for instruments up to 25 cm long

SONOREX DIGITEC DT 255/H SONOREX SUPER RK 255/H

#### Long units for instruments up to 45 cm long

SONOREX DIGITEC DT 156 SONOREX SUPER RK 156

#### Compact units for instruments up to 32 cm long suitable for 1/2 DIN trays

SONOREX DIGITEC DT 514/H SONOREX SUPER RK 514/H

### Universal units for instruments up to 48 cm long suitable for 1/1 DIN trays

SONOREX DIGITEC DT 1028/H SONOREX SUPER RK 1028/H

Electrodes	Small Parts

**DEGAS** 

General Instruments	
Endoscopic Parts	

General Instruments	Micro- instruments	
	Electrodes	Small Parts

General Instruments	Micro- instruments	
Endoscopic Parts	Electrodes	Small Parts

General Instruments	Micro- instruments	
Endoscopic Parts		

# **SONOREX** Ultrasonic baths

### **SONOREX DIGITEC**



### **SONOREX SUPER**



RK 514 H

### **Technical information**

Internal tank dimensions (I × w × d) mm	Capacity	Type SONOREX DIGITEC	Code No.	Type SONOREX SUPER	Code No.	External dimensions (I × w × h) mm	Drain: ball valve	Ultrasonic peak output * W	HF output W <sub>eff</sub>	Heating power W
190 × 85 × 60	0.9	DT 31 DT 31 H	3200 3220	RK 31 RK 31 H	329 044	205 × 100 × 170	-	240 240	30 30	- 70
240 × 140 × 100	3.0	DT 100 DT 100 H	3210 3230	RK 100 RK 100 H	301 312	260 × 160 × 250	-	320 320	80 80	- 140
Ø 240 × 130	5.6	DT 106	3270	RK 106	306	Ø 265 × 270	G 1⁄4	480	120	-
500 × 140 × 100	6.0	DT 156	3275	RK 156	305	530 × 165 × 245	G 1⁄4	640	160	-
300 × 150 × 150	5.5	DT 255 DT 255 H	3215 3240	RK 255 RK 255 H	3066 316	325 × 175 × 295	G ¼ G ¼	640 640	160 160	- 280
325 × 300 × 150	13.5	DT 514 DT 514 H	3250 3211	RK 514 RK 514 H	277 207	355 × 325 × 305	G ½ G ½	860 860	215 215	- 600
500 × 300 × 200	28.0	DT 1028 DT 1028 H	3255 3231	RK 1028 RK 1028 H	322 324	535 × 325 × 400	G ½ G ½	1200 1200	300 300	- 1300

<sup>\*4</sup> times higher than HF output caused by modulation of ultrasound – SweepTec®

# Criteria of SONOREX ZE built-in units

### **Advantages**

- Suitable for DIN-/ISO trays
- Inclined tank bottom for complete emptying from ZE 1031 upwards
- Filling mark for safe dosage
- Hygienic maintenance through rounded tank and installation from below
- Operating elements at front side
- The generator can be hung up both, right and left-sided (see picture)





ST 30 DT



ST 15

Tank volume (litres)  13.5—46.0  ZE 514 DT - no  ZE 1031/1032/1058/1059 DT - yes  ZE 514 DT/1031 DT/1058 DT  Ultrasonic transducers at the bottom  ZE 1032/1059  Ultrasonic transducers at the bottom and at the side  Departing elements  Time setting (min)  ST 15: 1–15, continuous operation∞  Safety shut-down  Temperature display  puss  Excess temperature signal  Thickness of the tank /  SE 1031/1032/1058/1059 – 2 mm / AISI 316 Ti  yes  ZE 514 DT – with drain set G 1½  ZE 1031/1032/1058/1059 – Sicke1½"  (drain set G 1½ optional)  yes  Degas  Mains supply 230 V~, 50/60 Hz  yes  Path drain set G 1½  yes  Mains supply 115 V~, 50/60 Hz  push buttom  ZE 514 D M D A SE 514 D M D A SE 514 D M D M D SE 514 D M D D  ZE 514 D M D D M D D SE 514 D M D D  ZE 514 D M D D D D D D D D D D D D D D D D D	Someway (north):		51.15
Inclined tank bottom	SONOREX ZE DT		SONOREX ZE
ZE 1031/1032/1058/1059 DT - yes  ZE 514 DT/1031 DT/1058 DT  Ultrasonic transducers at the bottom  ZE 1032 DT/1059 DT  Ultrasonic transducers at the bottom and at the side  pushbuttons  Operating elements  Time setting (min)  ST 15: 1–15, continuous operation∞  after 12 hours  Safety shut-down  Temperature display  push DT-0.8 mm / AISI 304  ZE 1031/1032/1058/1059 - 2 mm / AISI 316 Ti  yes  Filling mark for safe dosage  Yes  Optional rinsing tank  yes  SWEEP  yes  yes  Mains supply 230 V~, 50/60 Hz  yes  1 Programm  Data memory  DIIT 1032/1058/1059 - yes  ZE 1031/1032/1058/1059 - 2 mm / AISI 304  ZE 1031/1032/1058/1059 - 2 mm / AISI 304  ZE 1031/1032/1058/1059 - Sicke1½"  (drain set G 1½ optional)  CE marked according to MDD  ZE 514 DT - With drain set G 1½  ZE 1031/1032/1058/1059 - Dead 1½"  (drain set G 1½ optional)	13.5-46.0	Tank volume (litres)	13.5-46.0
the bottom  ZE 1032 DT/1059 DT  Ultrasonic transducers at the bottom and at the side  Pushbuttons  Operating elements  Time setting (min)  ST 15: 1–15, continuous operation∞  After 12 hours  Safety shut-down  yes  Temperature display  push DT 1-0.8 mm / AISI 304  ZE 514 DT - 0.8 mm / AISI 304  ZE 1031/1032/1058/1059 - 2 mm / AISI 316 Ti  yes  ZE 514 DT - with drain set G 1½  ZE 1031/1032/1058/1059 - Sicke1½"  (drain set G 1½ optional)  yes  Outlet  Departure display  Tickness of the tank / Set 514 - 0.8 mm / AISI 304  SE 1031/1032/1058/1059 - 2 mm / AISI 316 Ti  yes  ZE 514 DT - with drain set G 1½  ZE 1031/1032/1058/1059 - bead 1½  (drain set G 1½ optional)  yes  Optional rinsing tank  yes  yes  yes  PZT-transducers  yes  yes  Mains supply 230 V~, 50/60 Hz  yes  1 Programm  Data memory  no  CE marked according to MDD  ja	ZE 514 DT - no ZE 1031/1032/1058/1059 DT - yes	Inclined tank bottom	
the bottom and at the side pushbuttons Operating elements turning knobs ST 30 DT: 1–30, continuous operation∞ Time setting (min) ST 15: 1–15, continuous operation∞ after 12 hours Safety shut-down no Temperature display pes Excess temperature signal Thickness of the tank / ZE 514 DT – 0.8 mm / AISI 304 ZE 1031/1032/1058/1059 – 2 mm / AISI 316 Ti yes Filling mark for safe dosage ZE 514 DT – with drain set G 1½ ZE 1031/1032/1058/1059 – Sicke1½" (drain set G 1½ optional)  Yes Optional rinsing tank Yes Yes Yes PZT-transducers Yes Yes Mains supply 230 V~, 50/60 Hz Yes I Programm Data memory Data memory Incompleted Data memory D	ZE 514 DT/1031 DT/1058 DT		ZE 514/1031/1058
Time setting (min)  ST 15: 1–15, continuous operation∞  after 12 hours  Safety shut-down  Temperature display  pes  Excess temperature signal  Thickness of the tank / Stainless steel  ZE 514 DT − 0.8 mm / AISI 304  ZE 514 DT − with drain set G 1½  ZE 514 DT − with drain set G 1½  ZE 514 DT − with drain set G 1½  ZE 1031/1032/1058/1059 − Sicke1½²′  (drain set G 1½ optional)  Yes  Outlet  ZE 514 − with drain set G 1½  ZE 1031/1032/1058/1059 − bead 1½²  ZE 1031/1032/1058/1059 − bead 1½²′  (drain set G 1½ optional)  Yes  Yes  SWEEP  Yes  Yes  Yes  Yes  Yes  Yes  Yes  Ye	ZE 1032 DT/1059 DT		ZE 1032/1059
Safety shut-down no yes Temperature display no yes Excess temperature signal no ZE 514 DT - 0.8 mm / AISI 304 ZE 1031/1032/1058/1059 - 2 mm / AISI 316 Ti yes Filling mark for safe dosage ZE 514 DT - with drain set G 1½ ZE 1031/1032/1058/1059 - Sicke1½" (drain set G 1½ optional) yes Optional rinsing tank yes yes  SWEEP yes yes PZT-transducers yes yes  Degas no yes  Mains supply 230 V~, 50/60 Hz yes yes Mains supply 115 V~, 50/60 Hz yes Temperature display no  ZE 514 - 0.8 mm / AISI 304 ZE 51031/1032/1059 ZE 514 - 0.8 mm / AISI 30	pushbuttons	Operating elements	turning knobs
Temperature display   no	ST 30 DT: 1–30, continuous operation∞	Time setting (min)	ST 15: 1–15, continuous operation∞
Excess temperature signal   No	after 12 hours	Safety shut-down	no
ZE 514 DT – 0.8 mm / AISI 304 ZE 1031/1032/1058/1059 – 2 mm / AISI 316 Ti  yes  Filling mark for safe dosage  yes  ZE 514 – 0.8 mm / AISI 304 ZE 1031/1032/1058/1059 – 2 mm / AISI 316 Ti  yes  Filling mark for safe dosage  yes  ZE 514 – with drain set G 1½ ZE 1031/1032/1058/1059 – bead 1½ ZE 1031/1032/1058/1059 – bead 1½ (drain set G 1½ optional)  yes  Optional rinsing tank yes yes  Yes  Yes  Yes  Yes  Yes  Yes	yes	Temperature display	no
ZE 1031/1032/1058/1059 – 2 mm / AISI 316 Ti         stainless steel         ZE 1031/1032/1058/1059 – 2 mm / AISI 316 Ti           yes         Filling mark for safe dosage         yes           ZE 514 DT – with drain set G 1½         ZE 514 – with drain set G 1½           ZE 1031/1032/1058/1059 – Sicke1½"         ZE 1031/1032/1058/1059 – bead 1½"           (drain set G 1½ optional)         Optional rinsing tank         yes           yes         SWEEP         yes           yes         PZT-transducers         yes           yes         Degas         no           yes         Mains supply 230 V~, 50/60 Hz         yes           yes         Data memory         no           ja         CE marked according to MDD         ja	yes	Excess temperature signal	no
ZE 514 DT – with drain set G 1½ ZE 1031/1032/1058/1059 – Sicke1½" (drain set G 1½ optional)  yes  Optional rinsing tank yes  yes  Yes  Yes  Yes  Yes  Yes  Yes	ZE 514 DT - 0.8 mm / AISI 304 ZE 1031/1032/1058/1059 - 2 mm / AISI 316 Ti		
ZE 1031/1032/1058/1059 – Sicke1½" (drain set G 1½ optional)  yes  Optional rinsing tank  yes  yes  yes  Yes  Yes  Yes  Yes  Yes	yes	Filling mark for safe dosage	yes
yes SWEEP yes yes PZT-transducers yes yes yes Degas no yes Mains supply 230 V~, 50/60 Hz yes yes Mains supply 115 V~, 50/60 Hz yes 1 Programm Data memory no ja CE marked according to MDD ja	ZE 514 DT – with drain set G 1½ ZE 1031/1032/1058/1059 – Sicke1½" (drain set G 1½ optional)	Outlet	ZE 1031/1032/1058/1059 – bead 1½"
yes PZT-transducers yes yes Degas no yes Mains supply 230 V~, 50/60 Hz yes yes Mains supply 115 V~, 50/60 Hz yes 1 Programm Data memory no ja CE marked according to MDD ja	yes	Optional rinsing tank	yes
yes Degas no yes Mains supply 230 V~, 50/60 Hz yes yes Mains supply 115 V~, 50/60 Hz yes 1 Programm Data memory no ja CE marked according to MDD ja	yes	SWEEP	yes
yes Mains supply 230 V~, 50/60 Hz yes  yes Mains supply 115 V~, 50/60 Hz yes  1 Programm Data memory no  ja CE marked according to MDD ja	yes	PZT-transducers	yes
yes Mains supply 115 V~, 50/60 Hz yes 1 Programm Data memory no  CE marked according to MDD ja	yes	Degas	no
Data memory no  CE marked according to MDD ja	yes	Mains supply 230 V~, 50/60 Hz	yes
ja CE marked according to MDD ja	yes	Mains supply 115 V~, 50/60 Hz	yes
	1 Programm	Data memory	no
2 Warranty period (years) 2	ja	CE marked according to MDD	ja
	2	Warranty period (years)	2

# **SONOREX** ZE built-in units

# Disinfection and cleaning of instruments for group practices, decentralised and centralised treatment

# Built-in units in digital version with temperature display SONOREX ZE ... DT



# Built-in units in analog version SONOREX ZE ...



#### SONOREX ultrasonic built-in units with ultrasound from the bottom

Internal tank dimensions (I × w × d) mm	Capacity	Туре	Code No.	External dimensions (I × w × h) mm	Outlet	Ultrasonic peak output * W	HF output W <sub>eff</sub>	Current consump- tion** A	Weight net kg
325 × 300 × 150	13.5	ZE 514 ZE 514 DT	2097 3202	350 × 324 × 215 <sup>©</sup>	drain set G 1 ½	860	215	1.0	7.8
510 × 300 × 200/220 <sup>©</sup>	29.0	ZE 1031 ZE 1031 DT	3060 3217	570 x 360 × 270/290 <sup>©</sup>	bead 1 ½"	1200	300	1.4	16.7
600 × 400 × 200/220 <sup>©</sup>	46.0	ZE 1058 ZE 1058 DT	3050 3234	660 x 460 × 270/290 <sup>©</sup>	bead 1 ½"	2400	600	2.7	22.8

ZE 514, ZE 514 DT: Installation from below or from above, ZE 1031 to ZE 1058 DT: Installation from below \*\*tank with oblique bottom

### **Optiones**

# Rinsing tanks made of stainless steel without ultrasound, to be mounted into workplates

For type	Туре	Code No.	innder dim. mm (I $\times$ w $\times$ d)
ZE 514	SW 14 Z	088	325 × 300 × 150, drain set G 1 ½
ZE 1031/1032 / DT	SW 31 Z	3048	510 $\times$ 300 $\times$ 200/220, inclined bottom, with bead 1 ½", without drain set
ZE 1058/1059 / DT	SW 58 Z	3049	$600 \times 400 \times 200/220$ , inclined bottom, with bead 1 ½", without drain set
ZE 1031/1032 / DT ZE 1058/1059 / DT	drain set G 1 ½ with bowden cable	601	

<sup>&</sup>lt;sup>®</sup>dimensions without generator, Exterior dimensions of the HF-generators 360 × 310 × 142 mm (I × w × h)

<sup>\*</sup>Ultrasonic peak output is 4 times higher than HF output caused by modulation of ultrasound – SweepTec®

<sup>\*\*</sup>in case of 230 V~ 50/60 Hz

# **SONOREX** ZE built-in units

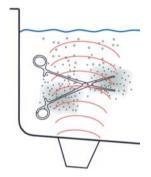
### Ultrasonic built-in units with simultaneous irradiation from the bottom and from the side

- Optimal distribution of sonic waves and reduction of ultrasound shadow through additional lateral irradiation
- Electronically induced movements of sound field by means of TwinSonic® technology reduce local peaks of impact resulting in an even cleaning performance in the ultrasonic bath

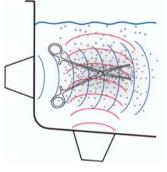
- Generators state-of-the-art with SweepTec® frequency automatic adapt the ultrasound effect continuously to conditions in the bath
- Unvaried construction of tank border allows easy replacement of older built-in tanks

### No additional lifting gear required for the instrument basket, no additional space required Details within the work area Intense and still gentle cleaning effect particularly for damageable micro instruments

#### **Ultrasonic effect**



Standard with bottom irradiation



bottom and lateral irradiation pattern DE 20 2004 006 380.8

#### **Effect of Cavitation**

Illustration through foil test according to IEC/TR 60886 (1987-03) ...



... in an ultrasonic unit with bottom irradiation



... in an ultrasonic unit with bottom and lateral irradiation

intensive ultrasound field

#### SONOREX ultrasonic built-in units with ultrasound from the bottom and side

Internal tank dimensions (I × w × d) mm	Capacity	Туре	Code No.	External dimensions (I × w × h) mm	Outlet	Ultrasonic peak output * W	HF output W <sub>eff</sub>	Current consump- tion** A	Weight net kg
510 × 300 × 200/220 <sup>©</sup>	29.0	ZE 1032 ZE 1032 DT	3075 3223	570 x 410 × 270/290 <sup>©©</sup>	bead 1 ½"	1760	440	2.0	18.7
600 × 400 × 200/220 <sup>©</sup>	46.0	ZE 1059 ZE 1059 DT	3085 3248	660 x 510 × 270/290 <sup>©©</sup>	bead 1 ½"	2400	600	2.7	23.3

ZE 1032 to ZE 1059 DT: Installation from below

<sup>&</sup>lt;sup>®</sup>tank with oblique bottom

<sup>©</sup>dimensions without generator, Exterior dimensions of the HF-generators 360 × 310 × 142 mm (I × w × h)

<sup>\*</sup>Ultrasonic peak output is 4 times higher than HF output caused by modulation of ultrasound – SweepTec®

<sup>\*\*</sup>in case of 230 V~ 50/60 Hz

# **SONOREX** Standard accessories

When using appropriate accessories the ultrasound application becomes easier. The oscillating tank and parts to be cleaned will be protected.

Parts to be cleaned or vessels must not be placed on the tank bottom.



#### Insert basket

pattern DE 20 2009 017 747.1

#### made of stainless steel

- protects valuable instruments
- avoids damages at the tank bottom
- optimum transfer of ultrasonic effect

K 6 - to be set in

#### Inner dimensions mm $(l \times w \times d)$

**K 08** 170 × 65 × 50 **K 3 C** 200 × 110 × 40

**K 6** dia. 215 mm, 50 mm high

K 5 C 260 × 110 × 40 K 6 L 460 × 100 × 50 K 14 275 × 245 × 50 K 28 455 × 245 × 50



#### Inset basket

#### made of stainless steel

Basket holder necessary! Mesh size 4 × 4 mm

#### Inner dimensions mm $(I \times w \times d)$

**K 14 EM** 230 × 240 × 45 **K 29 EM** 470 × 240 × 45





#### **Basket holder**

#### made of stainless steel

For inset baskets or 1/2- and 1/1-DIN or ISO sieve trays.

KT 14 for K 14 EM or 1/2-DIN sieve trays KT 30 for K 29 EM or 1/1-DIN sieve trays

KT 30 Z like KT 30, with handles

KT 57 for K 29 EM, 1/1-DIN- or ISO sieve trays

KT 57 Z like KT 57, with handles

	Units	RK 31 / H DT 31 / H	RK 100 / H DT 100 / H	RK 106 DT 106	RK 156 DT 156	RK 255 / H DT 255 / H	RK 514 / H DT 514 / H
Accessories							
Insert basket Code No.		<b>K 08</b> 209	<b>K 3 C</b> 3025	<b>K 6</b> 356	<b>K 6 L</b> 202	<b>K 5 C</b> 3027	<b>K 14</b> 354
Inset basket Code No.		-	-	-	-	-	<b>K 14 EM</b> 226
Basket holder Code No.		-	-	-	-	-	<b>KT 14</b> 131
Lid Code No.	0	<b>D 08</b> 218	<b>D 100</b> 3003	<b>D 6</b> 346	<b>D 156</b> 3004	<b>D 255</b> 3007	<b>D 514</b> 3010
Lid Code No.	2	_	-	_	_	-	-
Lid Code No.	6	_	<b>D 3 T</b> 114	_	_	<b>D 5 T</b> 3054	<b>D 14 T</b> 3062
Hinged lid Code No.	4	-	-	-	-	-	-

# **SONOREX** Standard accessories

### Lids for covering of the tank protect from outside dirt and for bad smells Lid to exemplify:



Lid

made of stainless steel



2 Lid

made of stainless steel


For use with K 14 EM and KT 14. For ZE 514 - installation from below.



e Lid

made of stainless steel

Especially for inset baskets without short handles. For ZE 514 - installation from above.



Hinged lid

made of stainless steel


To be mounted to the ultrasonic unit. Hinged lid for built-in units ZE 1031/1032/DT and ZE 1058/1059/DT with gas spring and EPDM-gasket.

Accessories	Units	RK 1028 / H DT 1028 / H	ZE 514 ZE 514 DT	ZE 1031 ZE 1031 DT ZE 1032 ZE 1032 DT	ZE 1058 ZE 1058 DT ZE 1059 ZE 1059 DT
Insert basket Code No.		<b>K 28</b> 358	-	-	-
Inset basket Code No.		<b>K 29 EM</b> 688	<b>K 14 EM</b> 226	<b>K 29 EM</b> 688	<b>K 29 EM</b> 688
Basket holder Code No.		<b>KT 30</b> 056	<b>KT 14</b> 131	<b>KT 30 KT 30 Z</b> 056 077	<b>KT 57 KT 57 Z</b> 061 3078
Lid Code No.		<b>D 1028</b> 3011	-	-	-
Lid Code No.	9	-	<b>D 14</b> 344	<b>D 30</b> 049	<b>D 57</b> 052
Lid Code No.	3	<b>D 28 T</b> 3063	-	-	-
Hinged lid Code No.		-	-	<b>D 1031 G</b> 3229	<b>D 1058 G</b> 3232

# **SONOREX** Special accessories

When using appropriate accessories the ultrasound application becomes easier. The oscillating tank and parts to be cleaned will be protected.

General Instruments	Micro- instruments	
Endoscopic Accessories	Electrodes	Small Parts



#### Silicone knob mat

Contact-free storage of very sensitive microinstruments. Avoids damages of the instruments. To be fixed into the basket. Good ultrasound permeability.

SM 3	170 × 97 mm, for K 3 C
SM 5	213 × 97 mm, for K 5 C
SM 6	426 × 97 mm, for K 6 L
SM 14	235 × 245 mm, for K 14, K 14 EN
SM 29	470 × 245 mm, for K 28, K 29 EN







FE 12 im Einsatzkorb

#### Fixing clamp set

Facilitates the disinfection and cleaning of biopsy forceps and instruments and avoids damages. Set composed of 2 large and 5 small plastic clamps to fix securely flexible endoscopic accessories.



#### Microinstruments





#### Insert basket made of plastic

Avoids damages at the instruments. Suitable up to 137  $^{\circ}$ C. Hole size K 14 P, K 28 P: 10.5 × 7 mm Hole size PK 2 C, K 5 P: dia. 2 mm

Bottom dimensions ( $I \times w \times d$ )

 PK 2 C
 PE
 187 × 90 × 56 mm

 K 5 P
 PE
 254 × 96 × 130 mm

#### Insert tub made of plastic with lid

For basic instrument cleaning with STAMMOPUR GR.

#### Bottom dimensions ( $I \times w \times d$ )

KW 3	PE-natural	195 × 115 × 88 mm
KW 5	PE-natural	254 × 96 × 130 mm
KW 14	PP-whit	280 × 215 × 145 mm
KW 28-0	PP-natural	437 × 230 × 155 mm

Units Accessories	RK 100 / H DT 100 / H	RK 156 DT 156	RK 255 / H DT 255 / H	RK 514 / H DT 514 / H	RK 1028 / H DT 1028 / H	ZE 514 ZE 514 DT	ZE 1031 ZE 1031 DT ZE 1032 ZE 1032 DT	ZE 1058 ZE 1058 DT ZE 1059 ZE 1059 DT
Silicon knob mat Code No.	<b>SM 3</b> 093	<b>SM 6</b> 110	<b>SM 5</b> 101	<b>SM 14</b> 118	<b>SM 29</b> 178	<b>SM 14</b> 118	<b>SM 29</b> 178	<b>SM 29</b> 178
Fixing clamp set Code No.	<b>FE 12</b> 117	<b>FE 12</b> 117	<b>FE 12</b> 117	<b>FE 12</b> 117	<b>FE 12</b> 117	<b>FE 12</b> 117	<b>FE 12</b> 117	<b>FE 12</b> 117
Inset plastic, plastic Code No.	<b>PK 2 C</b> 3082	-	<b>K 5 P</b> 113	-	-	-	-	-
Insert tub, plastic Code No.	<b>KW 3</b> 715	-	<b>KW 5</b> 240	<b>KW 14</b> 613	<b>KW 28-0</b> 717	<b>KW 14</b> 613	<b>KW 28-0</b> 717	-

# SONOMIC® Ultrasonic baths for MIS instruments

### Disinfection and cleaning of rinseable MIS instruments

### **Advantages**

#### Individual examination of instruments

Clear identification of non-permeable or clogged instruments on the display.

Message on touchscreen: "Instrument at channel 5 is clogged" More information on page 14.

### **Suction rinsing principale**

The contamination will not be transported through the complete lumen. Dirt particles and undesired deposits are to be able to fix at the joints, narrow points and near the handles. More information on page 14.

### **Universal adapter**

The universal adapter allows a connection of max. 12 cannulated MIS Instruments with an outside diameter 1-10 mm. A change of the seal is not necessary.

More information on page 15.

### Flexible application

Three selectable modes allow the reprocessment of different instrument types e.g. cannulated/rinsable and dismountable instruments as well as ordinary instruments like scissors and forceps etc.

### Possible application:

Modus 1 = Disinfection and cleaning of rinseable MIS instruments

Modus 2 = cleaning of rinseable MIS instruments

Modus 3 = Disinfection and cleaning of simple instruments



SONOMIC® MC 1001 E - built-in



# Good to know

### Individual examination of instruments instead of overall check

The simultaneous rinsing of all instruments via one pressure pump connection makes it impossible to identify non-permeable instruments. It is therefore not possible to control the safe rinsing of each



individual instrument. In the SONOMIC, this problem is solved with an innovated and patented - EP 1920797 channel selector that always only releases one instrument for rinsing. Thus only one of the maximum of 12 instruments is connected with the suction pump and checked for fluid permeability during the rinsing process.

The determination, allocation and clear display of the successful rinsing capability of each individual instrument provides the user with more security for each reprocessing.

The flow rate sensor determines the flow rate for the selected instrument. The minimum value for instruments which are permeable to the fluid is a flow rat of 2 ml/sec. with 0.8 bar underpressure. Instruments which are not permeable to the fluid are thus safely identified and indicated on the touchscreen. Their withdrawal



flow rate sensor

for separate reprocessment has to be confirmed individually.

### Temperature and filling level monitoring

The temperature and the filling level of the bath liquid play an important role in instrument reprocessing with ultrasound. This is why the SONOMIC® contains sensors for monitoring these parameters.

The correct bath filling level is monitored in the SONOMIC® with the integrated filling level sensor. In case of too low filling level in the tank it is impossible to start the process and an error will be shown on the touchscreen additionally.

The temperature sensor checks before each load cycle whether the bath temperature is within the permitted range. In case of too low temperature (< 18°C) the heater switch on automatically and heat up the liquid til the minimum temperature of 18°C. To prevent the coagulation of proteins on the instruments the bath temperature is controlled. If 40°C is exceeded, this is displayed as a warning message on the touchscreen.

### Thoroughness by patented suction rinsing principal

The SONOMIC is the only patented ultrasonic device with a suction rinsing function for the cleaning and disinfection of rinseable MIS instruments. As a rule, the greatest amount of contamination is usually found at the distal end of the MIS instrument.




With repeated suction rinsing at the distal end of the instrument and the support of ultrasound, all contamination is removed against the direction of penetration and is followed by a flow of fresh disinfectant and cleaning solution.

The detached contaminants pass directly through the adapter into an exchangeable filter, and thus do not pass back into the bath liquid. Unnecessary contamination of the rear part of the lumen is avoided.



### Pressure rinsing principle used by competitors

In the principle of pressure rinsing, all contaminants are moved from the distal end through the entire lumen of the instrument. This represents an increased risk of undesired deposits or even blockages, especially at the joints, narrow points and






# Connection of instruments without exchange of seals

12 rinseable MIS instruments with diameters from 1 mm to 10 mm can each be connected to one of the identical adapters without having to exchange the adapter seal for this.



The innovative rotating principle of the seal guarantees a complete sealing at the external shaft of the instrument.

#### **Adapter position**



This is essential for a perfect suction rinsing with the disinfection and cleaning solution through the instrument. The highly elastic sealing material has been tested in ultrasound and is resistant against disinfectant and cleaning solutions STAMMOPUR DR 8 and STAMMOPUR R. An exchange of seal is only necessary after approx. 500 load cycles. It can be carried out very easily without tools thanks to the structure of the adapter.

### Safety through strict program sequence

Coordinated steps of operation and defined times of impact are necessary for degassing the liquid, for exhausting and repeated internal rinsing of the instruments as well as for complete external disinfection.



The user receives clear instructions on the touchscreen, leading him/her through the individual work steps in the operating program. This includes an adapter check prior to each load cycle, which is mandatory for a safe identification of non-permeable instruments.

Informative help texts can also be called up in the program using the touchscreen.

# Increased disinfecting and cleaning efficiency through ultrasound


Efficiency of disinfection and cleaning is strongly increased during suction rinsing and during external disinfection through switching on the ultrasound. Existing contamination at the distal end and in the lumens of the instruments are thoroughly removed by means of gentle



ultrasonic cavitation without damaging the instruments. Application in the SONOMIC unit: Simultaneous disinfection and intensive cleaning with STAMMOPUR DR 8 at 2 %. Cleaning with STAMMOPUR R at 2 %. (see page 18/19)

#### Round tank corners

and the inclined tank bottom facilitate a complete emptying and a hygienic cleaning of the tank. Caking of residues is avoided.



### Versatility through multiple use

disinfection and cleaning of rinseable MIS instruments. But even rinseable parts of other instruments can be connected to the adapters, provided that the external diameter is between 1 mm and 10 mm.

Disinfection and cleaning of lumens of rinseable instruments or of rinseable parts of other instruments assure their functional capability. Contamination is reliably removed, rough-running or jam of instruments is prevented.

Even those instruments which had been sorted out before may be used after disinfection and cleaning in SONOMIC because older contaminations are removed.

Additionally, other medical instruments such as scissors and forceps can also be placed loosely into the basket and can be disinfected and cleaned as well.

SONOMIC had been especially developed for simultaneous

On request we send you our SONOMIC product movie.

For more information visit www.sonomic.eu

# **SONOMIC®** Compact and built-in units





General	Micro-	MIS
Instruments	Instruments	Instruments
Endoscopic Parts		

# Ultrasonic compact unit SONOMIC® MC 1001

Ready-to-operate basic equipment with:

- Basket K 1001 MC
- 12 adapter with seal and hose ADS 1000
- 12 adapter seals AD 1000
- 30 filter cartridges EF 1001

Code No. 3315

# Ultrasonic built-in unit SONOMIC® MC 1001 E

Ready-to-operate basic equipment with:

- Oscillating tank
- HF generator with rinsing module
- Control unit
- Basket K 1001 MC
- 12 adapter with seal and hose ADS 1000
- 12 adapter seals AD 1000
- 30 filter cartridges EF 1001

Code No. 3345

	SONOMIC® compact unit	SONOMIC® built-in unit
Inner tank dimensions (*tank with inclined bottom)	650 × 400 × 160/170* mm (l×w×d)	650 × 410 × 160/170* mm (l×w×d)
Material	stainless steel AISI 316 Ti, 2 mm	stainless steel AISI 316 Ti, 2 mm
Capacity	42.5 litres	43.5 litres
Filling volume	27.0 litres	27.5 litres
Safety arrangements	temperature and filling level monitoring	temperature and filling level monitoring
PZT-broad beam transducers (bottom)	12	12
Ultrasonic peak output**	2400 W	2400 W
Ultrasonic frequency	40 kHz	40 kHz
HF-power	600 W	600 W
Preservation heating, program-controlled	400 W	400 W
Current consumption	2.7 A	2.7 A
External dimensions, housing	860 × 490 × 325 mm (I × w × h)	-
External dimensions, tank	-	860 × 475 × 250 mm (I × w × h)
Outlet	ball valve G ¾ thread feed pipe G ¾, at the rear side	G 1½ drain set with turning knob and stainless steel stopper
External dimensions, HF generator with rinsing module	-	455 × 155 × 360 mm (I × w × h)
Interface	-	parallel and serial for the connection at a receipt printer or a PC
Operating: Touchscreen 96 x 61 mm	integrated	control unit
Mounting into the working plate	-	from below
Weight	45 kg, with basket and lid	40 kg, total
CE according to MDD	yes	yes

# **SONOMIC®** Accessories / Consumables

#### **Accessories**



#### **Lid D 1000 MC**

made of transparent plastic, protection against contamination from outside

Code No. 3312



#### **Hinged lid**

made of stainless steel, with gas spring and EPDM gasket,

**D 1001 G** for MC 1001

Code No. 3310

**D 1001 GE** for MC 1001 E

Code No. 3326



#### Basket K 1001 MC

- contained in the set - made of stainless steel, with holders for dripping over the oscillating tank: sieve tray  $520\times340\times50$  mm (l × w × d)

Code No. 3324



# Silicone knob mat SM 1000 MC

for gentle storage of instruments in the basket. Contents of 2 pieces, each  $245 \times 172$  mm.

Code No. 3313

#### **Consumables**



#### Filter cartridges EF 1001

- 30 pieces contained in the set -

Package 30 pcs Code No. 3365 Package 100 pcs Code No. 3366



#### Adapter seals AD 1000

- 12 pieces contained in the set -

Package 12 pcs Code No: 3353

Package 24 pcs Code No: 3354

Package 36 pcs Code No: 3355



# Adapter with seal and hose ADS 1000

- 12 pieces contained in the set -

Package 1 pcs Code No: 3350

Package 12 pcs Code No: 3351

Advice and technical information

**+49 30 76880-212** 

# STAMMOPUR Disinfection and cleaning

To achieve the optimum ultrasonic efficiency, it is necessary to use special disinfection and cleaning solutions. They must have cavitation-improving and material-protecting features for the ultrasonic application. The protection of the objects and the oscillating tank must be guaranteed, even during intensive usage.

Many customary disinfection and cleaning agents may contain substances that can attack the oscillating stainless steel tank.

STAMMOPUR concentrates have been especially developed for ultrasonic application and are marked CE according to the Medical Devices Directive (MDD).

All solutions are environmental friendly, biodegradable and easy to dispose.



Please ask for free dosing table: info@bandelin.com

### Instrument disinfektion and intensive cleaning STAMMOPUR DR 8 – VAH-certified

Disinfection and intensive cleaning of instruments after dry deposit. High blood dissolution, for instruments heavily contaminated with incrustations of blood and secretions. Due to short irradiation time especially recommended for the disinfection and cleaning of very sensitive and valuable micro-surgical, MIS instruments and endoscopic accessories. Recommended by known manufacturers of endoscopes.

Solution applicable under strain for 3 sequent days. Very high material compatibility. Non-odiferous.

Anticorrosive. Without aldehydes, chlorine, phenols. Bactericidal, tuberculocidal, yeasticidal, virucidal against Vaccinia, BVDV, Papova, Adeno, HBV, HCV, HIV, H5N1, mildly alkaline pH 9.4 at 1 %.

100 g contain: 9.9 g bis(3-aminopropyl)dodecylamine, 8.4 g didecylmethylpolyoxyethylammoniumpropionate, 5 - 10 % non-ionic tensides, 30 - 50 % solvents, complexing agents, pH-regulators, adjusting agents, corrosion protection.

Expertises: Bacteria, fungi: Dr. F.-A. Pitten, Gießen 11/05, Prof. Dr. Werner, Schwerin 10/08; HBV/HIV: Prof. Dr. Frösner, München 08/99; Time durability: Prof. Dr. Werner, Schwerin 10/99; Ultrasound time reduction: Dr. Färber, Gießen 08/02; Vaccinia, BVDV, H5N1: Prof. Dr. L. Döhner, Dr. D. Becher, Greifswald 08/06; Papova: Prof. Dr. L. Döhner, Dr. D. Becher, Greifswald 01/07. Adeno: Dr. M. Büttner, Dr. D. Becher, Greifswald 11/08.

Hazard identification: C, Corrosive; N, Dangerous for the environment

# Application without ultrasound

#### Application with ultrasound

2 % - 5 min 1,5 % - 10 min

1 % - 15 min

Papova with high protein burden

2 % 10 min

Adeno with high protein burden

3 % - 15 min

Application	Without aithasound
1 % -	60 min
2 % -	30 min
3 % -	15 min

Form of delivery	2-litres-bottle	5-litres-jerrycan	25-litres-jerrycan
Code No.	972	974	936

### Intensive instrument cleaning STAMMOPUR R

Intensive cleaner for routine cleaning of medical instruments in the ultrasonic bath. High cleaning efficiency, even for instruments heavily contaminated with incrustations of blood and secretions.

Anticorrosive, very high material compatibility, applicable for all materials. In dosage of 2 % also applicable as contact liquid in the ultrasonic bath - e.g. for recommended basic cleaning of spotted and ugly looking instruments with STAMMOPUR GR.

Without phosphates, aldehydes and chlorine. Main active agents: tensides, mildly alkaline pH 9.6 at 1 %.

#### Application with ultrasound $3 - 10 \, \text{min}$

Form of delivery	2-litres-bottle	5-litres-jerrycan	25-litres-jerrycan
Code No.	934	989	976



# STAMMOPUR Disinfection and cleaning

### **Basic instrument cleaning**







After basic cleaning

5-litres-jerrycan

969

#### STAMMOPUR GR

Basic cleaning of spotted, encrusted and ugly looking instruments in the ultrasonic bath. Removes tarnish, metal oxides, rust, spotting, burned-in residues after sterilisation and mineral residues e.g. lime. Caution with damaged chroming and nickel-plated parts.

Not for light metals, tin and zinc. Not to be used for routine cleaning. Main active agents: phosphoric acid, tensides, pH 1.9 at 1 %.

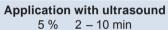
2-litres-bottle

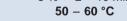
938

#### Only to be used for basic cleaning.

Hazard identification: C, corrosive

Application only in insert plastic tubs, see special accessories page 12.





Form of delivery

Code No.



Overview	Disinfection and cleaning of Instruments	Instrument cleaning	Basic cleaning
	STAMMOPUR DR 8	STAMMOPUR R	STAMMOPUR GR
Disinfection			
bactericidal	•		
tuberculocidal	•		
yeasticidal	•		
Papova, Adeno, Vaccinia, BVDV, HBV, HCV, HIV, H5N1	•		

25-litres-jerrycan

970

bactericidal	•		
tuberculocidal	•		
yeasticidal	•		
Papova, Adeno, Vaccinia, BVDV, HBV, HCV, HIV, H5N1	•		
Cleaning			
intensive cleaning	•	•	
basic cleaning			•
Characteristics			
without aldehydes	•	•	•
without phenols	•	•	•
without chlorine	•	•	•
Material compatibility			
steel, stainless steel, precious metal, plastic	•	•	•
light metal	•	•	
acrylic glass, rubber	•	•	•

## BANDELIN electronic

BANDELIN electronic, a family-owned mid-sized company, is located in the capital of Germany – Berlin.

The company has 60 years of experience in ultrasound technology. Development and manufacture of ultrasonic devices and disinfectant and cleaning agents are carried out in Berlin.

A high vertical range of manufacture, modern production lines and a high-motivated staff guarantee a high quality of the products. The customers can buy everything from one-hand. Ultrasonic devices are in use in nearly all branches like industry, maintenance, service, medical, pharmaceutical and dental fields as well as laboratories. Development and manufacture of ultrasonic cleaning units began already in 1949. The product range was enlarged in the middle of the eighties caused by increased sales.



Adjustable and power-constant HF-generators were launched in 1992. The brand names SONOREX, SONOPULS and SONOMIC are equated with ultrasound from experts.

The most important product groups are:

- SONOREX Ultrasonic cleaning devices
- SONOPULS Ultrasonic homogenisers
- SONOREX Ultrasonic reactors
- SONOMIC Ultrasonic cleaning device for rinseable keyhole surgery instruments
- ultraPuls Ultrasonic therapy devices
- STAMMOPUR and TICKOPUR Disinfection and cleaning agents

In the latest 20 years about 20 patterns / utility patents and 28 brand names were applied for. The company supports several committees in compiling of norms and guidelines.

**BANDELIN** *electronic* is the leader in development of new ultrasonic devices and opening up new application areas. Certification EN ISO 9001:2008 and EN ISO 13485:2003 + AC:2007.

All products are CE marked, also as medical devices according to Medical Device Directive (MDD), and classified to  $UMDNS^{TM}$ , too.



Advice and technical information ## +49 30 76880-212



67320 e/2012-10

All units CE marked according to MDD (Medical Device Directive). Illustrations exemplarily, not to scale.

Subject to technical alterations without notice. Decoration products are not included in delivery.

The general delivery terms apply.

**BANDELIN** 

60 years of experience in ultrasound

BANDELIN electronic GmbH & Co. KG

Heinrichstraße 3 – 4 • 12207 Berlin GERMANY

Tel.: +49 30 768800 Fax: +49 30 7734699